
Quality Assurance

Part A: Assessment Completion Guide RN/RPN







Quality Assurance – Part A: Assessment completion guide RN RPN Copyright © College of Nurses of Ontario, 2023

Pub. No. 44051

Commercial or for-profit redistribution of this document in part or in whole is prohibited except with the written consent of CNO. This document may be reproduced in part or in whole for personal or educational use without permission, provided that:

- Due diligence is exercised in ensuring the accuracy of the materials reproduced;
- CNO is identified as the source; and
- The reproduction is not represented as an official version of the materials reproduced, nor as having been made in affiliation with, or with the endorsement of, CNO.

First published: May 2023. Updated September 2024 to include changes to course player and new module.

College of Nurses of Ontario 101 Davenport Rd. Toronto, ON M5R 3P1 www.cno.org

Table of Contents (RN/RPN)

Step 1:	4
Step 2:	
Step 3:	
Step 4:	6
Step 5:	6
Step 6:	7
Step 7:	7
Player Controls	8
Legend	9
Returning to the Course homepage	9
Resume Assessment	9
Instructions	10
Certificate	10

How to access and complete your Quality Assurance (QA) Assessment: RN/RPN

Step 1:

From the Maintain Your Membership landing page, select LOGIN TO MY ACCOUNT.

Maintain Your Membership

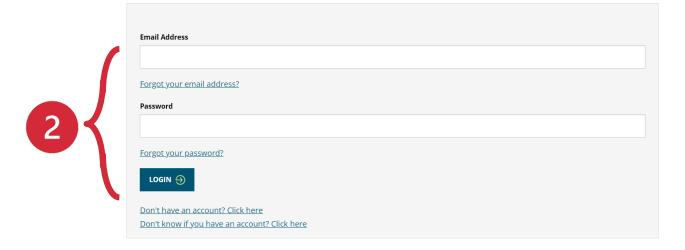




Step 2:

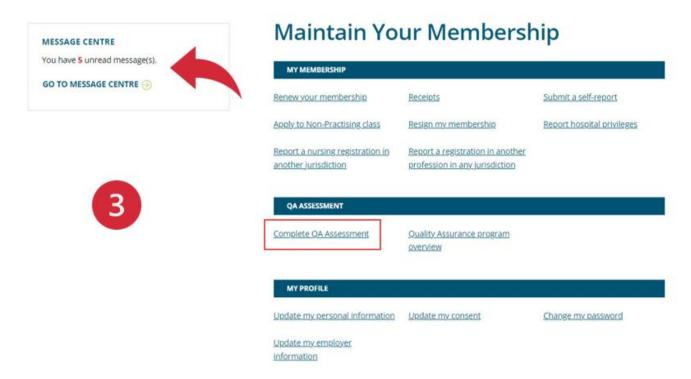
Complete the mandatory fields with your email address and password. Select the **LOGIN** button to continue.

Login

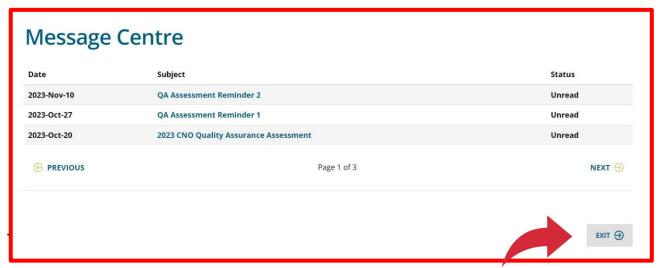


Step 3:

The Maintain Your Membership (MYM) landing page will appear. Go to the **MESSAGE CENTRE** to read your messages.



This is how the Message Centre area will appear.



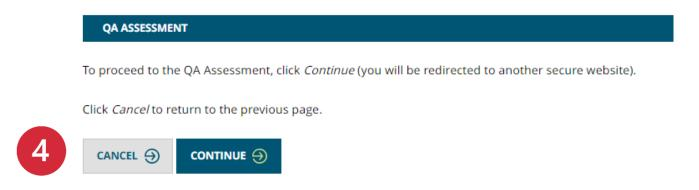
When you have finished reading the messages, select **EXIT**.

This will take you back to the MYM landing page where you can select the **Complete QA Assessment** link.

Step 4:

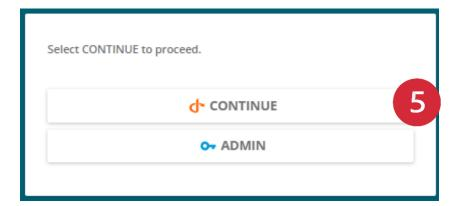
Select the **CONTINUE** button.

Maintain Your Membership



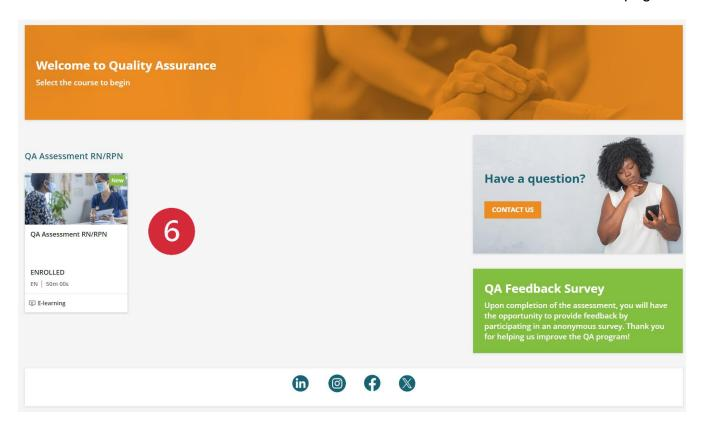
Step 5:

Select CONTINUE from the Learning Management System (LMS) landing page.



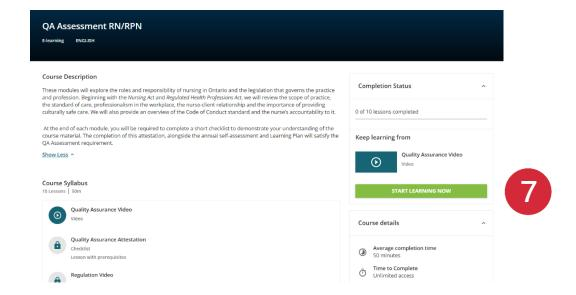
Step 6:

Once you are logged into the LMS, you will land on the Quality Assurance course access page. Select the course entitled: **QA Assessment: RN/RPN** to be taken to the course homepage.



Step 7:

From the course homepage, select **START LEARNING NOW** to begin.



Player Controls

The Player has three main areas:

1. Video area with pause/play button


Once you have entered the assessment page, the video will play automatically. You can pause/play the video, but you cannot move ahead by dragging the bar forward. You must watch the video in its entirety. This action is the same for each video.

2. Syllabus area

The Syllabus area holds the videos, modules, attestations and instruction page. Each of the items inside the syllabus area are locked and must be taken in the order that they appear. Once you have viewed a video or completed an attestation, that item will become unlocked and remain open for you to view.

3. Previous lesson / Next lesson buttons

You will be able to move through the assessment by using the **PREVIOUS LESSON / NEXT LESSON** buttons or you can select each item within the syllabus area. You can also expand the screen to full screen view using the arrow.



Legend



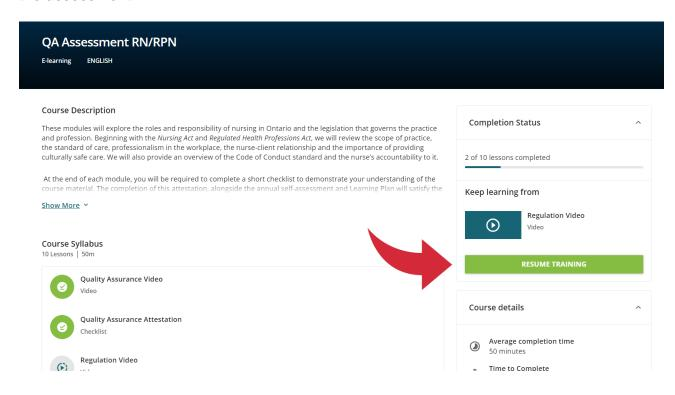
Returning to the Course homepage

If you need to return to the course homepage from the course player, select the course name in the breadcrumb trail:



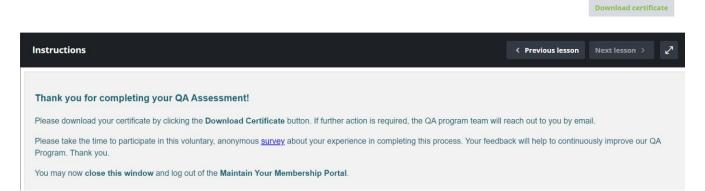
Resume Assessment

If you stop the assessment and log out, you can select **RESUME TRAINING** once you log back into the assessment.



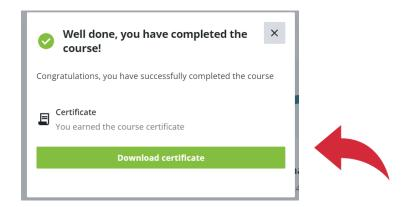
Instructions

The instruction page will provide details of how to close out the assessment.



Certificate

Once you have completed the course requirements, a pop-up window will appear. Select the Download Certificate button to download your certificate.



Alternatively, you can select the same button on the Instructions page. If you are in full screen mode, collapse the view to locate the button.

This will download a PDF of the certificate with your name on it.





THE STANDARD OF CARE.

101 Davenport Rd. Toronto, ON M5R 3P1 www.cno.org

Tel.: 416 928-0900

Toll-free in Canada: 1 800 387-5526 ext. 3922

E-mail: cno@cnomail.org

September 2024 44051